Santa County WT

This WT will be focused on No Kill, Charisma and mix between Rise & Fall choices.

Prologo Day I *Give her a Kiss *True *True *Check > arrow *Check ^ arrow *Look More *Check < arrow *You can check all the arrows and clickable objects or go straight to the bathroom *How can I say no? *Keep looking *Keep looking *Cellphone -Karen Please don't make me... -Ron What do you ...? -Dave I can't promise... -Camelia {BUG.- You can keep replying to Camelia} Yes... *Go to Sleep

Day II *Peek *Click on the door *Click on the front left door *Click on the Photo

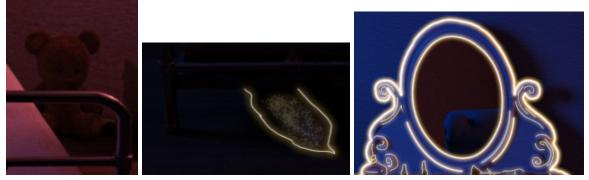


*V Arrow, then > arrow *Click on the alarm box and write 8423 *V arrow, click the left door

*Check under the bed



- *Go to Iris room
- *Look
- *Look
- *Go to Lauren Room
- *Living room
- *Go to Iris room & Click on the the following



*Go to Lauren room & click



- *Go to your room
- *Go to the first door on the left side and click on the sofa
- *Go to Lauren room
- *Fuck it...
- *Go to your room
- *Look


---Make another save before you decide to turn on the gas or leave incase it leads to different scenes or routes---

*Your decisions but for this WT Choice 'Leave'


---While talking to Ron make another Save in case you would like to try other options---

Prologo ends and you need to choose between Intimidation & Charisma, and Rise & Fall.

*Choose charisma *Click on



*Click on the door *Click on the first door on the right



*Go to the second door



*Check cellphone and reply to all the messages *Go to



*Talk to everyone(Select all the options when talking to them)

*Go to the Kitchen(< Arrow)



---Make a save---

*Go to



*Here you can choose between listening Lauren and the Detective or Helping Carmelia, i feel Helping Carmelia is the better option since you will get her scenes for this update

- *Click on the bushes
- *Help her...
- *Joke
- *Go to the living room
- *Click on



- *Go to the kitchen and talk to Lauren
- *I saw you...
- *Sorry
- *Joke
- *Ask for..
- *Scold
- *Acept
- *Pretend
- *Hard ass
- *Interfere
- *Give
- *Dave was...
- *Don't toast
- *I'll be right..
- *Take her
- *Why not
- *Take it easy
- *Click on



- *Click on Chloe
- *Close TV
- *Click on



- *Go to Iris room
- *Lie down next
- *Check
- *Joke
- *Kiss
- *Talk to Iris
- *Of course
- *Go to Lauren Room and click on



- *Go to your room
- *Joke
- *Threaten
- *Go to the bathroom and click on



*Go to the kitchen and talk to Lauren(Conversation)

- *Talk to Lauren and choose 'What were ... '
- *You can leave me...
- *Go to the Garage and get the money from the car
- *Go to your room and sleep
- *Get
- *Sure
- *Charisma
- *Accept
- *Go to Lauren room and click on



*Achievement and choose Charisma

- *Go to Iris room
- *How can i say no
- *Check
- *Promise
- *Compliment
- *Go to the bathroom
- *Compliment
- *Legendary
- *Why not
- *Go to the Garage
- *Accept offer
- *Go to the Pool
- *Damn right!
- *Click on the gate
- *Lie
- *You are right
- *Click on Brian
- *Accept and talk to him
- *Go to



*Warn them harshly

*Talk to Elena first conversation, then ask for help *Go to



*Talk to Elena again and enter Bill office *Click on the table, then



*Click on the desk and read the red files after you finish read the first red file again and click on evidence

*Refuse

- *Click on EXIT and talk to Jasmine and Carmelia
- *Click on WC -> Door -> Toilet

*Click on Laboratory

*Go to where you talk to Brian and enter the WC to talk to the girls

*YELLOW

*Pay 30\$

*Charisma

*Go to



*Click on the first door

- *Do not miss this
- *Click on the second door, then on



*Return to the principal office and click on the blue door

*Try to cheat

*Click on the ponytail guy

- *Help with Silvya, then If i ask a favor
- *Tell him

*Blue door

*Scold

- *Close the door
- *All options
- *Cum inside(your choose)

*Charisma

- *Leave school
- *Look
- *True
- *Follow
- *I don't need
- *Offer a shoulder massage

*No!

- *Lower
- *Charisma