
THE HEADMASTER

by Altos & Herdone

GAME GUIDE PART 5: GENERAL REFERENCE (Cheat Menu, Holiday Specials and Reference Tables)



For version 0.16.4 (Beta Release)



TABLE OF CONTENTS:

Note: Parts of this guide use small codes, like [QM1] to reference other parts of this document. Click [here] for more information.

Introduction	
Introduction	
General Reference	
General Reference Guide: Contents	471
Achieving Influence & Horniness	472
School Rules & Discipline [REFR]	
Grade Management [REFG]	
Earning Money [REFM]	
Student Interactions [REFS]	

Cheat Menu

The Cheat Menu	504
School Statistics	
Unlock all Events	507
Change the School Rules	508
Change your Choices	512
Change a Girl's Level	519
Change your Character's Name	
Get the Detailed Walk-Through	
Easter Egg	

Holiday Special Bonus Games

The Headmaster's Halloween [HS1]	
The Headmaster's Christmas Eve [HS2]	
Debbie's Halloween [HS3]	528
Mykock's Manor [HS4]	532

End Notes

Changes Since Previous Version	
Find Out More	
Acknowledgments	537

INTRODUCTION

Contents

This game guide is designed to help you play The Headmaster, by Altos and Herdone. This part of the guide contains several different sections, which are designed to help you with individual parts of the game.

- The **reference section** includes some other miscellaneous information and tables, including details of all the influence points, the various school rules you can pass and details about how to manage (and increase) grades, discipline, and money.
- The **cheat menu** section provides information about how to access the built-in cheat menu, and all the various options that you can change.
- The **holiday special** guide includes information about how to unlock and complete the holiday special mini-games that are included as unlockable bonuses within the game..

Quick Codes

Several parts of this guide use short codes e.g. [QM1] to refer to other parts of this document. You can see these codes beside the heading of each section. You can do a search on this code (include the square brackets) to jump directly to that section of the guide. Most of them are hyperlinked so you should be able to click on them to jump to the relevant section of the document instead.

Please note that some codes will refer to sections in a different volume of this guide. If you are using the complete version of the guide (which includes all 3 volumes) then this will not affect you. However, if you are using separate volumes, then some of the links will no longer work and you will have to do a manual search.

Important Note

This game is still in development. This means that things are likely to change. There are also likely to be bugs. While every effort is made to keep this guide up to date, sometimes changes or bugs slip though.

So if you find things which are wrong, or don't seem to be working, please post a message in the <u>Discord channel</u> and I'll check it out.

Good luck, and enjoy your time as the new Headmaster!

GENERAL REFERENCE



General Reference Guide: Contents	471
Achieving Influence & Horniness	472
School Rules & Discipline [REFR]	475
Grade Management [REFG]	483
Earning Money [REFM]	490
Student Interactions [REFS]	493

General Reference Guide: Contents

Achieving Influence & Horniness

[REF01] Influence Points	
[REF02] List of Horniness Points	474

School Rules & Discipline [REFR]

[REFR01] Earning Discipline Points	475
[REFR02] Bonus Discipline Points	
[REFR03] The Potts Penalty	
[REFR04] School Rule Changes	479
[REFR05] Unlocking the Topless Punishment Rule	
[REFR06] Unlocking the Body Search Rule	482

Grade Management [REFG]

[REFG01] Nightly Grade Point Change	483
[REFG02] Harriet's Cheating Scandal	484
[REFG03] Chapter 2 Evening Decline in Grades	
[REFG04] Friday Pop Quiz	487
[REFG05] Achieving 100 Grades in Chapter 2	488

Earning Money [REFM]

[REFM01] Sources of Money	
[REFM02] Payments for Spanking Students (Point Based)	
[REFM03] Payments for Spanking Priti	
[REFM04] Payments for Spanking Students (Flat Fee)	

Student Interactions [REFS]

[REFS1] Classroom Hallway Interactions (Chapter 1)	
[REFS2] Classroom Hallway Interactions (Chapter 2)	
[REFS3] Sports Center Interactions (Chapter 1)	496
[REFS4] Sports Center Interactions (Chapter 2)	
[REFS5] Dorm Room Interactions	497
[REFS6] The Lake Interactions	
[REFS7] Chapter 2 Patrol Order	
[REFS8] Liz's Gossip Topics	
[REFS9] Dorm Spying: Order of Windows	

Achieving Influence & Horniness

[REF01] Influence Points

This provides a list of all the influence points in the game, and a reference to the sections of the walkthrough (WT), replay menu guide (RM) and punishment guide (PUN) that provides additional information about how to get the points.

Event	Points	Reference
Available from the start of the		
game		
Miss Potts standing up to Debbie	1	WT: <u>QPOT102</u>
		RM: <u>SFP01</u>
Miss Potts punishing Faye	1	WT: <u>QPOT109</u>
		RM: <u>SFP03</u>
Miss Potts: Showing her	1	WT: <u>QPOT113</u>
the wrong way to give a punishment		RM: <u>SFP06</u>
Giving Miss Chang her	1	WT: <u>QCHA02</u>
new equipment		RM: <u>SFC01</u>
Hiring Anna as the Lab Technician	1	WT: <u>QCHA07</u>
for Miss Chang		RM: <u>SFC02</u>
Mr Wilson: Getting Priti's password	1	WT: <u>QWIL03</u>
		RM: <u>SFW01</u>
Getting Mr Wilson a prostitute	2	WT: <u>QWIL17</u>
		RM: <u>SFW04</u>
or:		
Alternative Mr Wilson path:	2	WT: <u>QWIL08</u>
Getting Priti's pictures		RM: XTRA03
or:		
Alternative option:	1	WT: QWIL05
Forcing Priti to strip		RM: XTRA02
Miss Newman:	1	WT: <u>QSAL103</u>
Raising Debbie to Level 3		PUN: PDEB03
Reassuring Miss Newman	2	WT: QSAL104
about punishing Debbie		PUN: <u>PDEB04</u> ,
		PDEB05
Total Available in Chapter 1:	11	

Event	Points	Reference
Available in Chapter 2		
Examining Harriet's naked body at	2	WT: <u>QHAR13</u>
the school board		RM: <u>STH04</u>
Miss Newman: Completing the	2	WT: QRAC216
Headmaster's Pet Part 2		RM: STR30
Miss Potts: A Relaxing Evening	1	WT: <u>QPOT202</u>
		RM: <u>SFP07</u>
Miss Potts: Spanked and Fucked	1	WT: QPOT202
		RM: <u>SFP08</u>
Miss Potts: The Twins Revenge	1	WT:QPOT206
		RM: <u>SFP09</u>
Total Available in Chapter 2:	7	
Total Influence Points Available:	18	



[REF02] List of Horniness Points

This provides a list of all the horniness points in the game, and a reference to the sections of the walkthrough (WT), replay menu guide (RM) and punishment guide (PUN) that provides additional information about how to get the points.

Event	Points	Reference
Available from the start of the game		
Amy's first classroom punishment	1	WT:QAMY01
		PUN: <u>PAMY07</u>
		RM: <u>CLA10</u>
How to Discipline a Young Woman event	3	WT: QM306
		RM: <u>CLA11</u>
Lucy gossips about your size	1	RM: <u>PAT12</u>
Applying sunscreen to Liz and Faye	1	RM: WEP08
(first version)		
Watching Celebrity Love Archipelago	1	RM: <u>OTV06</u>
Watching raunchy movie	1	RM: <u>OTV01</u>
Liz's blue underwear	1	RM: <u>SCH03</u>
Total Available in Chapter 1:	9	
Available in Chapter 2		
Cassandra's Public Paddling	2	WT: <u>QCAS07</u>
		RM: <u>STC06</u>
Class Punishment 1	2	RM: <u>CLA19</u>
Class Punishment 2	2	RM: <u>CLA20</u>
Sex Education class	1	RM: <u>CLA12</u>
Liz's classroom punishment	1	RM: <u>CLA15</u>
Applying sunscreen to Liz and Faye	1	RM: <u>WEP08</u>
(second version)		
Emily gossips about your penis	1	RM: <u>STE02</u>
Learning CPR at the Pool	1	RM: <u>SPT13</u>
Locker Room Incident – Group punishment	2	RM: <u>SPT16</u>
Debbie's Big Orgasm	1	WT: QDEB24
		RM: <u>STD06</u>
The Second Group medical	1	WT: <u>QNUR08</u>
		RM: <u>OTH08</u>
The New Cafeteria Uniform	1	RM: <u>CAF09</u>
The Streaker	1	WT: <u>QLIZ14</u>
		RM: <u>STZ08</u>
Corner Time in the Courtyard	1	WT:QLIZ15
(Sally's New Dress)		RM:STZ10
Maxine's Fundraiser Week	5	WT: <u>QMAX15</u>
		RM: STX01
Total Available in Chapter 2:	23	
Total Horniness Points Available:	32	

School Rules & Discipline [REFR]

[REFR01] Earning Discipline Points

This shows the number of discipline points that can be earned from classroom and after school punishments. Certain rule changes will allow you to increase the number of points that can be earned. See <u>REFR04</u> for more details about the rule changes.

The table also includes a reference to the sections of the walkthrough (WT), replay menu guide (RM) and punishment guide (PUN) that provides additional information about how to get the points.

Type of Punishment	Notes	Discipline Points
Classroom Spanking	at start of game	2
Classroom Spanking:	see WT:QSAL102 or	3
with remove skirts rule	PUN:PDEB02	
Classroom Spanking:	Unlocked by starting the	4
with strip to underwear	"Leave No Girl's Behind"	
rule	main quest.	
	See WT:QM4 or	
	RM:OTH14	
Classroom enforced	See REFR05	1
nudity punishment.		(and +2 grades)
(Topless Punishment)		
Public Punishment	at start of game	1
(after school)		
Public Punishment:	see WT: <u>QRAC110</u> , RM:	2
with punishment outfit	STR04 or PUN: PRAC05	
Public Punishment	Unlocked by starting the	3
(strip to underwear)	"Leave No Girl's Behind"	
	main quest.	(4- 5 points in
	See WT:QM4 or	some cases, see
	RM:OTH14	note below)
Private Punishment	will get money but no	0
(after school)	discipline points	

Bonus Discipline Points: At the start of the game, when discipline is low, you will get bonus discipline points. These will increase the total number of points you can get. For example, instead of getting +2 for a classroom spanking, you can get a total of +3 or +4. See <u>REFR02</u> for details.

Public Punishment Strip to Underwear rule: In general, you will get +3 discipline points for this. But you will get +4 for Rachel (because she doesn't wear a bra) and +5 for Liz (who will be completely naked).

[REFR02] Bonus Discipline Points

When discipline is low, you will get extra discipline points. This is to reflect the fact that in the early game, the girls are not used to corporal punishment, and it will have a bigger impact on their behavior. This also has a practical purpose, as it helps avoid early-game grinding.

The number of bonus points awarded is based on your current discipline level.

Current Discipline Level	Bonus points
0 to 10 points	+2
10 to 20 points	+1
21+ points	0

For example, a classroom spanking (with skirts on) will normally give you +2 discipline.

- However, if your total discipline at the start of the punishment was 10, then you would actually get +4 discipline (the normal +2 plus a +2 bonus).
- If your total discipline at the start of the punishment was 20, then you would actually get +3 discipline (the normal +2 plus a +1 bonus).

This means that as your overall discipline rises, the number of discipline points you get for carrying out a punishment will fall. This reflects the fact that the students are getting used to your punishment methods. You will therefore need to pass new school rules to enact even more severe punishments in order to gain more discipline points.

[REFR03] The Potts Penalty

On weekday evenings, you will get a message about whether Miss Potts was able to control her class or not. If she was unable to control her class you will lose discipline points.

Grade Change	Message
0	Miss Potts just about managed to control her class
	today
-1	Miss Potts could not control her class today.
	Discipline -1
-2	Miss Potts' class were so unruly today that the noise
	had a disruptive effect on the next door class.
	Discipline -2

The messages you can get, and the related drop in discipline are:

The likelihood of which message you get (and the related drop in discipline) depend on Miss Potts' ability level. You can increase her ability level by training

her. This mainly consists of visiting Miss Potts at home in the evening. You can do this every evening except Wednesday. You also have to carry out three classroom visits, and give her a punishment in your office. See the staff quest "Teaching Miss Potts" (QPOT1) for more details

A summary of the training is shown in the table below. This table shows when Miss Potts's ability level is increased.

Туре	Details	Ability Level
Evening Training	Initial conversation.	
(at apartment)		
Evening Training	"Need to display confidence" training.	Promoted to
(at apartment)		level 1
Evening Training (at apartment)	"Classroom dynamics" training.	Promoted to level 2
Evening Training	"Being consistent with expectations and	Promoted to
(at apartment)	consequences" training.	level 3
Evening Training	Miss Potts confesses her compulsive	Promoted to
(at apartment)	shopping habit.	level 4
Evening Training (at apartment)	Verbal telling off #1.	Promoted to level 5
Evening Training	Verbal telling off #2.	Promoted to
(at apartment)	You tell her you will visit her classroom.	level 6
Classroom visit	You see her effectively tell off Debbie. You get +1 influence.	
Evening Training (at apartment)	You tell her she needs to experience a spanking. You tell her to dress as a school girl.	Promoted to level 7
Evening Training (at apartment)	You spank Miss Potts while she is dressed as a schoolgirl	
Evening Training (at apartment)	You expose Miss Potts as she holds up some books	Promoted to level 8
Classroom	You see her punish Faye.	
visit	This scene requires you to have	
	passed the Very Strict Uniform Policy	
	which allows confiscation of clothing.	
	You get +1 influence.	
Evening Training (at apartment)	Miss Potts gives you a blowjob.	
Classroom	You see Miss Potts give an	
visit	unacceptable punishment to Mary	
Evening Training	You discuss her punishment of Mary,	
(at apartment)	and arrange to punish Miss Potts	

Туре	Details	Ability Level
Evening Training (Office)	You see the "Wrong Way to Give a Punishment" scene where you deliberately give Miss Potts a bad punishment. You get +1 influence.	Promoted to level 9
Event – The Twins Public Shaming	On Friday morning, You see "Heels and a Handbag" where the twins play a practical joke on Miss Potts. That afternoon, the twins are spanked and displayed naked outside.	
After School Staff Training	Staff Training 1: Stripping and Spanking	
Evening Training (at apartment)	You will discuss Miss Potts' concerns	
After School Staff Training	Staff Training 2: The Ruler	
Visit to Sports Center	You will see "The Twins Revenge" where the twins get to spank Miss Potts (can complete before you complete Staff Training 2).	Promoted to Level 10 when both these are
After School Staff Training	Staff Training 3: Body Search	complete.

Miss Potts' ability level is not shown anywhere in the game, but it will reduce the average number of discipline points you will lose. In addition, you will lose less discipline points if you are playing in Easy Mode. The number of discipline points you receive is random, but based on the following probability:

Ability Level	Normal Mode	Easy Mode
Level 0 to	1 in 8 chance of losing -2	1 in 2 chance of losing -1
Level 3	discipline.	discipline
	6 in 8 chance of losing -1	1 in 2 chance of no
	discipline	change
	1 in 8 chance of no change	
Level 3 to	1 in 2 chance of losing -1	1 in 3 chance of losing -1
Level 6	discipline	discipline
	1 in 2 chance of no change	2 in 3 chance of no
		change
Level 7 to	1 in 3 chance of losing -1	Same
Level 9	discipline	
	2 in 3 chance of no change	
Level 10	No drop in discipline	No drop in discipline

[REFR04] School Rule Changes

This lists all the possible school rule changes, their influence and discipline requirements, and how to unlock them.

Rule	Points	Requirements
Corporal Punis	hment Rules	
Remove Skirts for Punishment	4 Influence 25 Discipline	This rule becomes available when you unlock Sally's Staff Quest. (See <u>QSAL</u> and <u>PDEB02</u> .)
Men Can Perform Corporal Punishment	9 Influence 40 Discipline	Unlocked by completing "A Man's Work" main quest (See QM306 or CLA11.)
Remove shirts for punishment (Strip to Underwear for Corporal	10 Influence 55 Discipline	Unlocked by starting the "Leave No Girl's Behind" main quest (see QM4 or OTH14) or by punishing Rachel. (See <u>QRAC113</u> and <u>QRAC115</u> , or <u>PRAC07</u> .)
Punishment)		
Public Punishn		
Girls must clean the school grounds in a punishment outfit	4 Influence 25 Discipline	Available from start of game
Girls must clean the school grounds in their underwear	10 Influence 55 Discipline	Unlocked by starting the "Leave No Girl's Behind" main quest. See WT: <u>QM4</u> or RM: <u>OTH14</u>
		Must pass the "clean the school grounds in a punishment outfit" rule first.
Topless in Class Punishment	11 Influence 65 Discipline	Unlocked when teaching your first class in Chapter 2. (See <u>REFR05</u> .)
(allows Enforced		
nudity punishments) Uniform Policy		
Strict Uniform Policy (allows underwear inspections)	4 Influence 18 Discipline	Available from start of game
Very Strict Uniform Policy (allows confiscation of non-regulation clothing)	6 Influence 30 Discipline	Unlocked by punishing Debbie. (See <u>QSAL104</u> and <u>PDEB05</u>)

Rule	Points	Requirements
Uniform Policy (cont)		
Cafeteria Duty Single Use Uniforms	9 Influence 75 Discipline	Unlocked by completing the "Dirty Twins" and "The New Cafeteria Uniform" events. See <u>CAF09</u> .
Charity Exemptions	12 Influence	Need to progress multiple student
(starts Maxine's	85 Discipline	quests and other events. See
fundraiser)	14 Horniness	WT:QMAX15.
Headmaster's F	Privileges	
Body Search	11 Influence 70 Discipline	Unlocked by spying on the dorms in Chapter 2. (See <u>REFR06</u>)
Access to the Girls'	12 Influence	Unlocked by completing the
Locker Room	85 Discipline	Locker Room Incident (SPT16)
Other		
Open the Lake	20 Discipline	Available from start of game (If discipline is under 20 then grades will fall by -2 per day. See <u>REFG01</u> for details.)



[REFR05] Unlocking the Topless Punishment Rule

Start Chapter 2 by completing the New Chapter event (<u>OTH14</u>), and teach a class. During your first class, Cassandra will make some pointed comments comparing you to the autocratic monarchs and oppressive regimes you are teaching the class about.

You tell yourself that it would be useful to have a way to punish the girls in class quickly without the disruption of a lengthy spanking. You decide the best way would be to embarrass the girls by making them sit through class topless.

This will then allow you to propose a new "remove all clothing above the waist" rule at the school board.

Once you have Influence 11 and Discipline 65, pass the new Public Punishment rule "students misbehaving during class may be ordered to remove all clothing above the waist for the remainder of the lesson" at the Friday board meeting.



[REFR06] Unlocking the Body Search Rule

Start Chapter 2 of the game by completing the New Chapter event (<u>OTH14</u>). The next Friday, at the school board meeting, you will start the meeting by saying that you feel a change, as if you have entered a whole new chapter for the school.

After you have had the Board meeting, spy on the dorms. You will get a special scene where you smell Marijuana and you ask Maria Consuelo to do a search. Maria tells you that she can't find anyone smoking weed. You tell her that this is something you will need to discuss at the school board.

The following Friday, at the school board, there is a special scene where you discuss this. Ruth says that you must put a stop to this, and you say that for once you are in complete agreement with her. This unlocks a new Headmaster's Privilege rule that allows you to conduct body searches. You will need Influence 11 and Discipline 70 to pass the rule.

Note: at the start of Chapter 2, if you complete the Heels and a Handbag event (STW07) during the same week you smell Marijuana, then you will not be able to pass the body search rule that week.

Instead, you will see the "Twins Public Shaming" event, which includes a special school board meeting where Miss Potts will gets the Board to pass a rule enabling you to strip the twins naked for their punishment. You will then need to wait until the following board meeting to propose the body search rule.



Grade Management [REFG]

[REFG01] Nightly Grade Point Change

The number of discipline points you have will have an impact on the school grades. Every evening (except Saturday), you will receive a message about whether the girls did any studying or not, and the grades may go up or down as a result.

In Chapter 1 of the game, you can only achieve a maximum of 50 discipline points, so you will never have an evening increase in grades.

Discipline	Grade Change	Message
1 to 19	-1	School discipline is low. The girls did not study at all after lessons today and Grades are falling.
1 to 19 (if lake open)	-2	Some of the girls spent too much time at the lake after school and didn't do all their homework. Grades -2
20 to 60	0	School discipline is starting to improve. The girls studied a little today after lessons and Grades remain steady.
61 to 80	+1	School Discipline is much improved. Most of the girls studied after lessons and Grades are improving.
81 or more	+2	School Discipline is high. The girls studied hard after school and Grades are improving more rapidly.

[REFG02] Harriet's Cheating Scandal

At the start of Chapter 2, once grades have reached 51+, there will be a drop of -5 grades every Sunday evening. Initially, you do not know what caused this. The message you will see is:

Warning! An unknown influence is causing grades to decline dramatically! Find the cause urgently before all your hard work is undone! You need to pay close attention to what the girls are up to by patrolling the halls and spying on their rooms at night. Grades -5

Once you have seen Priti's Terrible Crime event by spying on Priti's room (see <u>QPRI04</u> or <u>STP02</u>), you will find out that the reason for the drop in grades is due to Harriet's cheating scandal The message will change to:

Warning! Harriet's homework for chocolate cheating scheme is having a serious impact on grades! You need to deal with her as soon as possible before all your hard work is undone! Grades -5

The actual weekly grade drop will depend on what your total grades are. Once your grades drop below 30, then you will receive a reduced penalty.

Current Grades	Grade Change
30+ grades	-5
20 to 29 grades	-1
1 to 19 grades	0

If grades are less than 51 on Sunday evening, you will not get the drop in grades. To stop this drop in grades, you will need to complete most of Harriet's student quest. This involves punishing her by making her the dormitory maid. See Harriet's student quest walkthrough (QHAR01 to QHAR09) or STH03.

[REFG03] Chapter 2 Evening Decline in Grades

During the Chapter 2 main quest, "Leave No Girl's Behind", once grades improve beyond a certain point, there will be a drop in grades every weekday evening. This represents the girls who are starting to fall behind in their studies.

The grade drop will be based on the current level of grades, but will be slightly random. The table below shows the various messages you can see, when you will see them (based on your current grade score) and the related grade drop.

For example, when you have 70 grades, you might get no drop, or a drop of 1 or 2 grades. When you have grades 91, you will get a drop of either 4 or 5 grades per day.

Please note that some of the messages appear the same, but have a different grade drop.

Current Grade	Grade Change	Message
1 to 55	0	Average grades are still fairly low and all the girls are able to keep up with each other academically.
56-70	0	Grades are starting to improve. Some of the girls are underperforming but they just about managed to keep up with their peers. Grades remain steady
56-70	-1	Grades are starting to improve. However, some of the girls are falling a little behind the others and it is dragging down the average. Grades -1
61-70	-2	Grades are starting to improve. However, some of the girls are falling a little behind the others and it is dragging down the average. Grades -2
71-80	-2	Grades have improved significantly. However, some of the girls are barely keeping up and it is dragging down the average. Grades -2
71-80	-3	Grades have improved significantly. However, some of the girls are barely keeping up and it is dragging down the average. Grades -3
80-90	-3	Most of the girls are now getting A's. However, some of the girls are falling behind and it is dragging down the average. Grades - 3

Current Grade	Grade Change	Message
81-90	-4	Some of the girls are seriously falling behind with their studies and it is dragging down the average. Grades -4
91+	-4	Almost all of the girls are now getting A's. However, some of the girls are seriously falling behind with their studies and it is dragging down the average. Grades-4.
91+	-5	Almost all of the girls are now getting A's. However, some of the girls are still really struggling and are now way behind their peers. Grade -5



[REFG04] Friday Pop Quiz

In Chapter 2 of the game, if you teach a class on Friday afternoon, you will give your class a pop quiz. You can choose which girl you ask to answer a question. This gives you an opportunity to choose which girl to punish, instead of simply having to wait for particular random events to happen.

Some girls are available from the start of Chapter 2, but you have to unlock other girls by punishing them before you can choose them during the pop quiz. The table below shows which girls you can pick, and how to unlock them.

You can choose to ask an easy, hard or impossible question. If you ask an easy question, you will get +2 popularity and +1 grades. If you ask a hard question, you will get +3 grades. If you ask an impossible question, you will get -3 popularity. The table on the next page shows which types of questions the girls can correctly answer.

Note: before you can have a pop quiz, you must teach at least one class after starting Chapter 2. During this first Chapter 2 class, Cassandra will compare you to the autocratic monarchs and oppressive regimes you are teaching about, and you will unlock the topless punishment rule. See <u>REFR05</u> for more details on this first class.

Girl	How to Unlock	Questions	Notes
Cassandra	Available from the start of Chapter 2	Correctly answers easy questions.	
Rachel	Available from the start of Chapter 2	Correctly answers easy questions.	Once Rachel is your PET (<u>PRAC13</u>), she will correctly answer hard questions as well.
Liz	Complete Liz Flashes Her Pussy (<u>CLA14</u>)	Gets all questions wrong.	
Priti	Complete Priti's Achilles Heel (STP03) and choose the punishment path.	Gets easy and hard questions correct.	You don't need to spank Priti before you unlock her.
Faye	Complete the Forgetful Faye event (CLA18)	Gets all questions wrong.	

[REFG05] Achieving 100 Grades in Chapter 2

In Chapter 2, there are two things that affect your nightly grade change.

- The first is your **discipline level**: if it is high then the girls will study, and you will earn +1 or +2 grades per night. (See <u>REFG01</u> for details).
- The second thing is your **grade score**. Once it gets high enough, you will lose a certain amount of grades every evening, to represent the girls who are falling behind in their studies. (See <u>REFG03</u> for details).

In addition, there is a **weekly** grade drop based on Harriet's cheating scandal. If your grades on Sunday evening are 51+, then you will lose -5 grades until you have punished Harriet by making her the dormitory maid. (See <u>REFG02</u> for details.)

Once you reach 90 grades, you will start to lose 4-5 grades a day. This can make it hard to reach 100 grades.

Firstly, you should focus on increasing your discipline. Once you have Discipline of 81 or more, grades will increase by +2 a day (so the cumulative loss is only 2-3 a day).

A high discipline score will also allow you to pass the topless punishment rule. Once you have passed this, you can punish students with an enforced nudity punishment when you teach a class. This will give you +1 discipline and +2 grades for every class you teach. See <u>REFR05</u> for how to unlock and pass this rule. Teaching 2 classes a day will give you +4 grades.

Note: you will also need 11 influence points to pass this rule. See <u>REF01</u> for a list of all the influence points you can get.

You should also complete Alice's first paperwork event, Alice Needs Tutoring (<u>PAP04</u>). This will prevent you getting the random class event with Alice where you lose -2 Grades.

If you have not already done so, you should also progress Harriet's student quest to avoid the weekly cheating scandal grade drop. See <u>QHAR01</u> to <u>QHAR09</u>.

On Friday, during the pop quiz, if you ask a hard question, you will get +3 grades. During the Reluctant Rebel quest (<u>QPRI</u>), you can choose the Desires path for Priti (see <u>QPRI05</u> for details of the 2 paths). This means that you will continue to randomly get the Good Girl Priti event (<u>CLA16</u>) where you can also get +3 grades.

On Sunday evenings, go to the dorms and choose to watch documentaries. On Monday evenings, go to the dorms and help the girls with their homework. Both these events will give you an extra +1 grades (a total of +2 each week).

In addition, if you have completed Amy's student quest, then on Tuesday morning, you can have sex with her in the girls' locker room and get +3 grades.

This means that over a week you should be able to get a minimum of +34 grades in a week: at least +20 grades by teaching classes (4 on Monday, Wednesday and Thursday, 5 on Tuesday, and 3 on Friday), +2 for helping with homework and watching documentaries, and +12 grades in the evening (2 every night except Saturday).

Once you are over 90 grades, you will lose a maximum 20-25 grades per over the week (4-5 points on Monday to Friday). This means you should be able to increase grades by at least 9-14 points every week.



Earning Money [REFM]

[REFM01] Sources of Money

There are two main sources of money in the game: your weekly salary, and the payments you receive for spanking the students in your office.

At the start of the game, your weekly salary is \$500. This is paid on Saturday morning. Once you pass the Very Strict Uniform Policy (which allows you to confiscate clothing), your salary will increase to \$600. Once you pass the topless punishment rule, your salary will increase to \$650.

In addition, when you complete the How to Discipline a Young Woman event (which happens immediately before starting Chapter 2), you will receive a onetime bonus of \$5000.

Note #1: to unlock the Very Strict Uniform Policy you will need to raise Debbie to punishment level 4 and then touch her breasts. See <u>PDEB04</u> and <u>PDEB05</u> for details.

Note #2: you must have started Chapter 2 of the game before you can unlock the topless punishment rule. See <u>REFR05</u> for details for how to unlock this rule.

Note #3: For details of how to complete the How to Discipline a Young Woman event, see <u>CLA11</u>.

Once you have hired Anna as the lab technician (<u>SFC02</u>), then her \$100 salary will be automatically deducted from your salary.

See below for more details about the payments you receive for spanking the students.

In addition, you can earn \$100 when you do paperwork in your office. See <u>PAP00</u> for details.

[REFM02] Payments for Spanking Students (Point Based)

When spanking Debbie, Rachel, Amy, Cassandra, Priti or Liz, you will earn a fee based on the amount of pain, humiliation and pleasure you give the student, and the current punishment level of the student.

(In the case of Priti, the payment will be doubled. See <u>REFM03</u> for details.)

The actual formula used for these girls is: (Pain + Humiliation + Pleasure) x Level Modifier The level modifier is calculated as:

(punishment level x 5) + 5


This works out as 10 for level 1 and 15 for level 2. It will then increase up to 30 for level 5 and 35 for level 6 and so on until 55 for level 10.

If you increase the girl's punishment level during her spanking, then the payment will be based on her new level. So if you increase a girl from level 1 to level 2, the level modifier will be 15, not 10.

You can also earn an extra \$100 from each spanking session if you use the digital camera to take photos. See <u>XTRA04</u> for more details.

Example: the maximum you can earn when raising Debbie from level 5 to level 6 is \$835. This is calculated as:

(7 pain + 7 humiliation + 7 pleasure)	= 21 points
21 points x Level 6 Modifier (35)	= \$735
\$735 + \$100 for photos	= \$835



[REFM03] Payments for Spanking Priti

The fee for spanking Priti is a point-based system. It is calculated in exactly the same way as the payments for Debbie, Rachel and Cassandra. However, it is then doubled.


Example: You spank Priti and raise her to level 3, without taking her photo. You will earn \$600. This is calculated as:

(5 pain + 5 humiliation + 5 pleasure)	= 15 points
15 points x Level 3 Modifier (20)	= \$300
Punishment amount doubled	= \$600

[REFM04] Payments for Spanking Students (Flat Fee)

When spanking Faye or the Twins, you will earn a flat fee for each punishment. If you spank Faye, you will get \$200. If you spank Liz, you will get \$400 and if you spank the Twins, you will get \$800.

The twins also have two one-off punishment events. When you spank the twins in your office as part of The Twin Swap event (see <u>STW03</u>) you will receive \$600. You will also receive \$800 when you punish the twins in pubic at part of the Twins Public Shaming Event (<u>STW08</u>). You can only do these punishments once.



Student Interactions [REFS]

When you visit the classrooms, the sports center or dorm rooms, you will often see staff or students there. You can speak to them by clicking on them. Once you pass the strict uniform policy rule, you are able to do underwear checks on most of the girls. You can also unlock other events.

Once you start Chapter 2, some of the interactions will change. Once you pass the Body Search rule, you will also get the opportunity to carry out body searches of some of the girls.

The following tables show all the characters you can interact with around the school, whether you can do an underwear inspection or body search on them, and any special notes or events.



[REFS1] Classroom Hallway Interactions (Chapter 1)

Note: In the "Inspect" column, UW means you can do an underwear inspection on them once you pass the Strict Uniform Policy rule.

Day	Student	Inspect	Notes
Monday morning	Liz	UW	Can get +1 horniness. See SCH03.
Monday afternoon	Ada	UW	Available after Ada joins the school. See XTRA09.
Tuesday morning	Charlotte	UW	
	Priti	UW	Priti's reaction to being inspected will change after her photoshoot. See <u>SFW03</u> (or <u>XTRA02</u> if you forced her.)
Tuesday afternoon	Emily, Lucy, Faye, Rachel		Can get special class event with Emily. See <u>CLA03</u> and <u>CLA04</u> .
Wednesday morning	Debbie & Cassandra		Interaction will change when Debbie is raised to punishment level 4, and again when she is a prefect. See <u>XTRA07</u> .
Wednesday afternoon	Alice	UW	Alice is wearing non-regulation underwear. You will get +1 discipline.
Thursday afternoon	Donna & Rachel	UW	Once Rachel is your trainee you will only see Donna here. (See QRAC107.)
Friday afternoon	Liz	UW	Interactions will be the same as on Monday morning. See SCH03.
Friday afternoon	Lucy	UW	Can talk to her about her maid service events. See <u>HOM01</u> to HOM06.

[REFS2] Classroom Hallway Interactions (Chapter 2)

Note: In the "Inspect" column, UW means you can do an underwear inspection on them once you pass the Strict Uniform Policy rule. BS means you can do a body search on them once you pass the Body Search rule. MU means you can order the girl to wear her minimal uniform.(See <u>REFR04</u> for more details about the rules.)

Day	Student	Inspect	Notes
Monday	Donna	UW	If you do a uniform inspection, you
morning		BS	get the opportunity to spank her.
Monday	Ada	UW	Can look at Ada's photos. See
afternoon		BS	XTRA22.
		MU	Minimal uniform is available after Maxine's fundraiser week. See STX08.
	Nina	UW	Will get Nina's Secret Possession
		BS	event (<u>BDY01</u>) when do a body search.
Tuesday	Priti	UW	Dialogue will change depending on
morning		BS	whether you encourage Priti to
			break the rules or not (see <u>STP03</u>).
			Can do expanded body search
			scene if you encourage her to be bad. See BDY07 for details of the
			body search.
Tuesday	Emily	UW	See BDY05 for details of the body
afternoon	Linny	BS	search.
Wednesday	Debbie &		Same as Chapter 1
morning	Cassandra		
Wednesday	Alice	UW	Dialogue will change slightly once
afternoon		BS	you have completed Alice's
			paperwork events (<u>PAP04</u> and PAP05).
			See <u>BDY06</u> for details of the body
			search. Doing a body search on
			Alice is required for Rachel's
			student quest (see QRAC201)
Friday afternoon	Liz	UW BS	See <u>BDY03</u> for details of the body search.
Friday	Lucy	UW	You need to have made Rachel
afternoon		BS	your trainee (see <u>QRAC105</u> or
			PRAC03) before you can body search Lucy.
			search Lucy.

[REFS3] Sports Center Interactions (Chapter 1)

Note: In the "Inspect" column, UW means you can do an underwear inspection on them once you pass the Strict Uniform Policy rule. BS means you can do a body search on them once you pass the Body Search rule. (See <u>REFR04</u> for more details about the rules.)

Day	Student	Inspect	Notes
Monday afternoon	Harriet	ŬŴ	
Tuesday morning	Amy		Will speak to Amy as part of her student quest. See <u>QAMY05</u> and <u>QAMY06</u> . See also <u>SCH02</u> and <u>STY04</u> .
Tuesday afternoon	Nina		
	Izzy (staff)		
Wednesday morning	Mary & Louise		
Wednesday afternoon	Faye (naked)		See <u>SCH01</u> for details of this event. Can punish Cassandra.
Wednesday evening	Lucy		Lucy is part of the drama night, see OTH01 for details.
Thursday morning	Sally (staff)		Sally will tell you the medical exams are happening. See OTH07 for details.
Thursday afternoon	Sally & group of girls		Sally is about to take a group of girls for a run. This is related to Sally's shower event (SFN03).
Friday afternoon	Harriet	UW	Same as Monday afternoon.

[REFS4] Sports Center Interactions (Chapter 2)

Day	Student	Inspect	Notes
Monday afternoon	Harriet	UW BS	Will need to do body search as part of Harriet's student quest. See <u>QHAR07</u> . Will need to have Rachel as your trainee first (see <u>QRAC105</u>)
Tuesday morning	Amy		Can have sex with Amy once the swimming pool is open and you have assigned Amy a role. See <u>SCH04</u> for details.

Day	Student	Inspect	Notes
Tuesday afternoon	lzzy (staff)		Same as Chapter 1. (Until the swimming pool is open, then she's not there.)
Wednesday morning	Mary & Louise	BS	See <u>BDY02</u> about completing the body search.
Wednesday afternoon	Faye (naked)		Can punish Cassandra. Needed for Cassandra's public paddling (STC06).
Thursday morning	Sally (staff)		Same as Chapter 1
Thursday afternoon	Sally & group of girls		Same as Chapter 1
Friday afternoon	Harriet	UW BS	Same as Monday afternoon.

[REFS5] Dorm Room Interactions

Day	Student	Notes
Monday evening	Study group (Priti, Faye, Lucy, Donna, Emily)	Can get +1 grades if you help the girls.
Tuesday evening	Faye	Your talk with Faye will change after you have used the butt plug on her. See <u>OTH11</u> .
Thursday evening	Donna & Maria Consuelo	
Friday evening	Movie Night group	Can get +1 popularity or +1 grades. Can also get +1 horniness. See <u>OTV01</u> for details.
Saturday afternoon	Priti, Rachel & Faye	You will only see these girls if the lake is open.
Saturday evening	Mary & Louise	
Sunday afternoon	Maxine, Lucy, Priti, Emily, Faye & Rachel	Dungeons & Dragons event. See OTH05 and OTH06 for details.
Sunday evening	Liz, Emily & Harriet	The girls are watching Celebrity Love Archipelago. Can get +1 horniness. See OTV02 to <u>OTV06</u> .
Every evening	Maria Consuelo	Maria is in the dorm every evening.

[REFS6] The Lake Interactions

You will need to open the lake at the School Board before you can visit it. See LAK00 for details of opening the lake.

Day	Student	Notes
Weekday mornings	Jimmy	Will need to speak to Jimmy when finding Sally's keys (see <u>SFN02</u>) and as part of the "If a Headmaster Falls in the Woods" main quest (see <u>QM202</u> and <u>QM203</u>).
Weekday afternoon s	Sally and girls	Once Sally has found her keys (see <u>SFN02</u> and <u>LAK01</u>) then you will see Sally teaching a volleyball class in the afternoon.
Saturday afternoon	Donna & Alice	Can get beast to pull off Donna's bikini. See <u>LAK02</u> for details
	Amy, April & Harriet	Can get +1 popularity by challenging Amy to a race. See LAK04.
	Charlotte	Charlotte is asleep, so you can't interact with her.
	Jimmy & Beast	Jimmy is asleep, so you can't interact with him. Can get Beast to pull off Donna's bikini. See <u>LAK02</u> for details
	Samantha	From day 69 onwards, you can find Samantha in Jimmy's hut, changing into her bikini
Sunday morning	Lucy and Emily	Can get Emily to become a (reluctant) nudist. See LAK03 for details.



[REFS7] Chapter 2 Patrol Order

In Chapter 2, the order of patrol events is mainly fixed. This means you will see most of the patrol events in a particular order. The table below shows all the normal patrol events in the order you will see them.

Please note this list does not include the quest-specific patrol events that you might see. These are events that happen once, as part of a game quest. For example, during Amy's student quest, you will do patrols where you will see Amy running into Faye, and making out with Tia in the cupboard.

The quest-specific patrol events will usually (but not always) override this list. This means that when you do a patrol, you will see any quest-specific events before you see the events in this list.

Order	Title	Ref	Notes
0	Miss Potts Reading to her Class		You will only see this event once. You will usually see the event in Chapter 1, but if you start a new game in Chapter 2, this will be the first event you see.
1	Charlotte Caught Smoking	<u>PAT16</u>	Once you have completed this event and Priti's Achilles Heel (STP03), you can also see the "a spanking or a handjob" event. See second table below.
2+	A spanking or a handjob?		You will need to have completed Charlotte Caught Smoking (PAT16) and Priti's Achilles Heel (STP03) before you see this event. This means that you might see this event after some of the events listed below.
3	The Naked Mole Rat	PAT15	You will also see this event once a week until you have donated at least \$120 to Maxine.
4	Hot Girls	PAT13	
5	Ice Lollies	PAT14	
6	Windy Day 2	PAT06	
7	Trixie's Dirty Stories	<u>PAT10</u>	This event will only happen once you have hired Trixie.
8	Anna the Inspiration	PAT11	
9	Crying Girl 2	PAT02	If popularity is below 20, you will see Crying Girl 1 instead.
10	Group Project 2	PAT04	
11	Lost Contact Lens	PAT18	
12	Flexible Girls	PAT19	
13	Careless Flashing	PAT20	

[REFS8] Liz's Gossip Topics

When you spy on Liz's room, you will see Liz, Emily and Harriet gossiping about various events that happened around the school. Sometimes you will need to hear the girls gossiping about a particular topic to unlock an event or progress a quest.

The topics of gossip are in a particular order. If you do not spy of Liz regularly, you may find that you need to listen to the girls gossiping about several events before they will talk about the particular event that you are interested in.

This is a list of the various topics of gossip in the order the girls will talk about them.

Gossip Topic	Refers to Event	Notes	
Available in Chapter 1			
Priti getting called to the Headmaster's office	Stealing Priti's Password (<u>SFW01</u>)		
Weird explosion in Miss Chang's chemistry class	Miss Chang's Formula (<u>SFC01</u>)		
Cassandra getting spanked	First Public Spanking (<u>CLA01</u>)		
Anna, the new lab technician	Hiring Anna as the lab technician (<u>SFC02</u> or <u>XTRA01</u>)		
The new dance teacher, Miss Star	Hiring Trixie as the dance teacher (<u>SFX01</u> or <u>XTRA01</u>)	Needed to complete the Emily and Harriet Compare Boobs event (SPY03). Note: you will stop spying and go home after you see this event.	
Harriet asking Liz if she has found any new white underwear yet	Liz and the blue underwear (SCH03)	You can hear this gossip as soon as you carry out the first underwear inspection of Liz, where you tell her she can't wear blue underwear.	

Gossip Topic R Available in Cha	Notes	
The last lesson was crazy	How to Discipline a Young Woman (CLA11)	
Liz says she doesn't want to wear a shirt while they hang out		
Emily explains that she's not really a nudist	Emily the Nudist (LAK03) and the Benefits of Nudism (STE03)	Required to complete the I am Not a Nudist event (STE01)
Emily tells her friends about Sally sucking your cock	The Benefits of Nudism (<u>STE03</u>)	Required to complete the Emily's Juicy Gossip event (<u>STE02</u>)



[REFS9] Dorm Spying: Order of Windows

Why you spy on the dorms at night, there are a number of different windows that you can spy on at night. As you complete various quests, you can spy on more windows. However, the windows initially are shown as "unknown room".

The following list shows the total windows you can see in Chapter 1 and Chapter 2, their order, and when they are unlocked.

Order	Room	When Available
Available in Chapter 1		
1	Liz	Available on Day 1
		(initially shown as "First Window")
2	Debbie	Available on Day 1
		(initially shown as "Second Window")
3	Amy	Available on Day 2
4	Mary	Available on Day 2
5	Shower Room	Available on Day 1
		(initially shown as "Third Window")
Available in Chapter 2		
1	Liz	Chapter 1
2	Debbie	Chapter 1
3	Rachel	Need to spy on Shower room to see
		Rachel.
		Can then spy on Rachel's room.
4	Amy	Chapter 1
5	Priti	Start of Chapter 2
6	Mary	Chapter 1
7	Cassandra	Available after Cassandra's public paddling
		in the Sports Center.
		(See QCAS07, STC06 or PCAS04)
8	Charlotte	Start of Chapter 2
9	Shower Room	Chapter 1

CHEAT MENU



The Cheat Menu	504
School Statistics	506
Unlock all Events	507
Change the School Rules	508
Change your Choices	512
Change a Girl's Level	519
Change your Character's Name	520
Get the Detailed Walk-Through	521
Easter Egg	522

The Cheat Menu

Introduction to the Cheat Menu

The game has a built-in cheat menu that allows you to increase your stat points (like discipline and grades), unlock replay scenes, and reset various options.

Please note that some cheat options (particularly in the "school rules" and "change your choices" section are capable of breaking your game or preventing you from completing the story line. They should be used with caution and you should save your game before using them.


Cheat Menu Options

The cheat menu has the following options:

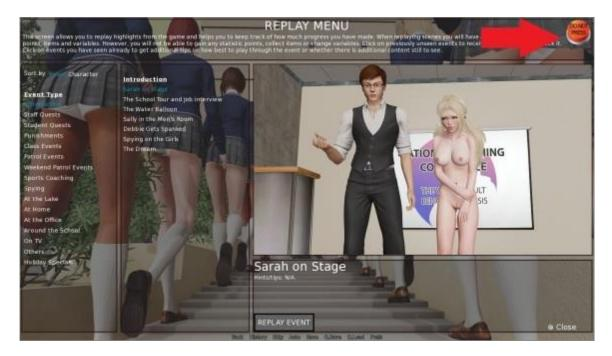
- **School Statistics:** increase (or decrease) your grades, discipline, popularity, horniness or influence points, or your money.
- Unlock all events: unlock all the events in the replay menu
- Change school rules: unlock the school rules
- Change your choices: reset certain key options in the game
- Change a Girl's Level: increase or decrease a girl's punishment level.
- Change your player name: change the name of the Headmaster
- Get the detailed walk-through: provides a link to this game guide.

Accessing the Cheat Menu

To access the cheat menu, first click on the replay menu on the main game screen (shown by the red arrow):



On the replay menu, press the big red button marked "do not press" (shown by the red arrow. Press this three times. Each time you will get a warning that you will need to close.



The third time you press it the cheat menu will appear.



School Statistics

The school statistics section allows you to increase (or decrease) the various stats:

- grades
- discipline
- popularity
- horniness
- influence points
- money.

This can allow you to avoid losing the game (for example, if your discipline or grades are very low) or to avoid "grinding" (for example, instantly increasing your money to buy an object or your discipline to pass a new school rule).

Note: during Chapter 1, your grades and discipline are capped at 50 each. You will not be able to increase the stats beyond this until you start Chapter 2.



Unlock all Events

The replay menu shows all the main events in the game. Normally, the replay menu allows you to see if there is any content that you have you have not seen yet, and it also allows you to replay all the events that you have unlocked.

The "unlock all events" will unlock all the events in the game, whether or not you have unlocked then or not. This allows you to see all the main content in the game.

The replay feature is accessed through the "replay menu" option in the top right. For more information, see "Using the Replay Menu".



Change the School Rules

The "Change the School Rules" section allows you to pass (or remove) the following school rules:

Chapter 1

Rule	Notes
Uniform Inspections	 Enables the Uniform Policy rule: "Strict Uniform Policy – Teachers are permitted to request a full uniform inspection at any time. Students must raise their skirts when told to prove they are wearing regulation underwear". This rule normally requires Influence 4 and Discipline 18 to pass. This rule allows you to carry out underwear inspections on most of the students you see in the hall in the classroom building and sports center. See <u>REFS1</u> and <u>REFS3</u> for details of the students you can inspect.
Clothing confiscations	Enables the Uniform Policy rule: "Very Strict Uniform Policy – any articles of clothing in breach of the uniform policy may be immediately confiscated by a teacher or prefect". The rule normally requires Influence 6 and Discipline 30 to pass. This rule allows you to remove non-regulation clothing from students. You need it to progress Debbie's
	student quest (<u>QSAL105</u>) and Claire's staff quest (<u>QPOT109</u>). It also is requested for the Emily's Lost Skirt Part 2 (<u>CLA04</u>) event.
Students must clean in public in a punishment outfit	Enables the Public Punishment rule: "students cleaning the school's grounds should be made to wear a punishment outfit so they are more easily identifiable". This rule normally requires Influence 4 and Discipline 25 to pass.
	When you punish a girl in your office after school, if you give her a public punishment, she will wear a special punishment outfit.
	This will give you +2 discipline points instead of +1 for a public punishment.

Rule	Notes
Students must	Enables the Public Punishment rule: "students may be
clean in public in their underwear	ordered to strip down to their underwear for public punishment and will have the school's initials written on their chest with a non-permanent marker". This rule normally requires Influence 10 and Discipline 55 to pass.
	When you punish a girl in your office after school, if you give her a public punishment, she will strip to her underwear for the punishment.
	This will give you +3 discipline points (or more, for girls like Rachel or Liz who aren't wearing all their underwear).
	Game Note: you cannot punish Debbie, Rachel or Amy in their underwear. You will instead see these girls wearing the punishment outfit instead.
Students must remove skirts for punishment	Enables the Corporal Punishment rule: "Students may be ordered to remove their shoes, ties and cardigans. In addition skirts may be removed if these are considered to be an obstruction". This rule normally requires Influence 4 and Discipline 25 to pass.
	The rule allows you to remove skirts during classroom punishments and private after-school punishments.
	This will give you +3 discipline points instead of +2 for a classroom punishment. It will give you more pain and humiliation points during private punishments.
Students must remove shirts for punishment	Enables the Corporal Punishment rule: "students may be ordered to strip down to their underwear for corporal punishment". This rule normally requires Influence 10 and Discipline 55 to pass.
	The rule allows you to require students to strip to their underwear during classroom punishments and private after-school punishments.
	This will give you +4 discipline points for a classroom punishment. It will give you more pain and humiliation points during private punishments.

Chapter 2

Note: you cannot use these punishment rules during Chapter 1. Even if you use the cheat to enable these rules, then they will not change the options available to you when playing chapter 1

For example, during Chapter 1 the body search option will not be available when you speak to a girl in the hall or sports center, and the topless punishment will not be available when you choose how to punish a girl, even if you have activated this cheat.

Rule	Notes
Men can perform	Enables the Corporal Punishment rule: "Corporal
corporal punishment	Punishments may be carried out by any teacher
	regardless of gender". The rule normally requires
NOTE: enabling this rule will	Influence 9 and Discipline 40 to pass.
automatically begin	This will allow you to spank the girls yourself in your
Chapter 2 prematurely!	office when you give them a private punishment.
. ,	Note #1: if you select this rule, then on the next
	Friday in the game, you will automatically see the
	"How to Discipline a Young Woman" scene (<u>CLA11</u>)" and then on the following Monday you will see the "New Chapter" event (<u>OTH14</u>). You will then start Chapter 2. This can prevent you from completing the game.
	Note #2: that this cheat does not directly affect the classroom punishments: Miss Newman will continue to spank the girls if you punish them in class.
	However, once you have seen the "How to Discipline a Young Woman scene", then you will be able to punish the girls yourself.

Rule	Notes
Body searches	Enables the Headmaster's Privilege rule: "the Headmaster has the right to perform a body search of anyone on campus. Students must raise their skirts and open their shirts to allow for easy access to their underwear. The rule normally requires Influence 11 and Discipline 70 to pass. This rule allows you to carry out a body search on some of the students you see in the hall in the classroom building and sports center. See <u>REFS2</u> and <u>REFS4</u> for details of the students you can inspect.
Topless in class punishments	Enables the Public punishment rule: "students misbehaving during class may be ordered to remove all clothing above the waist for the remainder of the lesson". This rule normally requires Influence 11 and Discipline 65 to pass. The rule allows you to punish students by giving them an Enforced Nudity Punishment where there are required to strip topless in class. This punishment will usually give you +2 grades and +1 discipline.
Headmaster: access to girls' locker room	This option will give you access to the girls' locker room, and you will be able to see the repeating locker room events such as Lucy the Flasher (SPT17) and Emily's Naked Surprise (SPT18). However, you will not see the "Locker Room Incident" (SPT16) mass punishment scene.
Cafeteria workers: special single-use uniforms	This enables the Uniform Policy rule "students on cafeteria duty must remove all clothing and shower. They must then wear a cafeteria uniform until the completion of their shift." This rule normally requires Influence 11 and Discipline 65 to pass. Note: this does not mean you will be able to immediately see the students wearing the new uniforms. You will have to complete the other requirements, including viewing the other cafeteria scenes, up to Amy and Priti (CAF07), and completing The Twins Public Shaming (STW08).

Change your Choices

The "Change your Choices" section of the cheat menu allows you to change some of the main choices and options in the game. This allows you to play different paths, or to change any "wrong" decisions you have made. The choices you can change are:

Game Chapter

Option	Notes
Did you miss a conversation around the school during Chapter 1 of the	After you complete the "A Man's Work" main quest (QM3), you finish Chapter 1 of the game and start Chapter 2.
game? – such as speaking with Liz about her blue underwear?	There are several events that are different in Chapter 1 and 2. For example, when visiting the classroom building or sports center, you will see different girls. You will also see different patrol events and weekend patrol events.
Toggle the chapter	
the game thinks you are in here.	Once you start Chapter 2, there are certain events that you will no longer be able to see, such as Liz and the Blue Underwear (SCH03), Windy Day (PAT05), Group Project (PAT03) or Inappropriate Clothing (WEP01).
	This cheat option allows you to toggle which "Chapter" the game thinks you are in, which allows you to go "back" to Chapter 1 and see any events you missed, before returning to Chapter 2.
	When you use this cheat, you will see a toggle that says "Switch to Chapter 1" (if you are currently in Chapter 2) or "Switch to Chapter 2".

Ρ	r	i	t	i.

Option	Notes
Did you force Priti to strip naked to take pictures of her and want to see the option where you trick her instead?	In Mr Wilson's "Priti as a picture" staff quest, you have to summon Priti to your office and then decide how to obtain naked photos of her. You can choose to "order her to strip" or "trick her". The "order to strip" option will give you less influence points and will result in you losing grade, discipline and popularity points. (See <u>XTRA02</u> for details.) Once you have selected this option, you can use your phone to summon Priti to your office and repeat the scene. See <u>QWIL05</u> for details.
Make it so you did not hand Priti's naked pictures to Mr Wilson so you can see the alternative path?	 During the "Priti as a Picture" staff quest, you may take pictures of Priti in your office (see QWIL05 and QWIL06). Once you have taken the pictures, you have to visit Mr Wilson and decide whether to hand over the pictures. If you decide not to hand over the pictures, you arrange to get a prostitute for Mr Wilson instead. This options allows you to reset your choice. Once you have selected this cheat, you can visit Mr Wilson in the evening, and discuss the "photos of Priti". You can then decide to "give him the photos" or "refuse to hand them over". See QWIL07 for details.
At a certain point in Priti's storyline you have a choice to help her by your punishment methods, or help her without punishments.	During the "Priti's Achilles Heel" event (<u>STP03</u> or <u>QPRI05</u>) you have to choose how you will help Priti. You can punish her (the punishment path) or help her without resorting to punishments (the desires path). This cheat option allows you to switch between the two options.

Lucy

Option	Notes
Make it so you did show your maid your dick in the bath event?	You will get a horniness point from the Lucy Tells All patrol event (PAT12). However, you can only see this event if you exposed yourself to Lucy during the Lucy Runs You a Bath event (HOM02). This cheat will allow you to see the patrol event and get the horniness point.
	Once you have selected this cheat, then during the week do a patrol. You will see the Lucy Tells All event (PAT12) where Lucy is gossiping about your size, and you will get the horniness point.
	Note #1: when you use this cheat, you will not repeat the Lucy Runs you a Bath event at the weekend.
	Note #2: If you expose yourself to Lucy and then spank her during the Lucy and the Broken Vase event (<u>HOM03</u>), you usually have to pay her a tip of at least \$50 or she will refuse to come the following Saturday unless you pay her \$500.
	However, if you don't expose yourself, then pay her a small tip (\$10), and then use this cheat, then she will still continue to come. You will not have to pay the \$500.
If she got angry when you spanked her after she broke your vase, make it so you let her off instead of skimping on her tip.	During the Lucy Runs You a Bath event (HOM02) you can choose to expose yourself to Lucy. The following week, during the Lucy and the Broken Vase event (HOM03), you can choose to spank her or let her off when she breaks your vase. If you spank her, you will give her a tip.
	If you exposed yourself to Lucy and then gave her a small tip, Lucy will refuse to work for you, until you give her an extra payment of \$500. See <u>HOM03</u> for details.
	This cheat option allows you to change your choice, so that the game plays out as if you decided to let Lucy off instead of spank her. That

Option	Notes
	means that you will not have to pay the \$500 if you gave her the small tip. It will also have the impact of changing some of the dialogue during the Lucy Needs a Shower event.
At a certain point in the maid storyline you have a choice to act kind or to act dominant, then a second choice to	During the Lucy Lends a Hand event (HOM09) you have to choose between a kind or dominant relationship option, and then a romantic or transactional relationship. See HOM09 for details of the differences.
pursue a romantic or transactional relationship.	These two options allow you to toggle between the four options (Kind/Romantic, Kind/Transactional, Dominant/Romantic and Dominant/Transactional.)

Other Choices

Ontion	
Option	Notes
Did you accept the blowjob from Trixie but want to see the	When you hire a lab technician for Miss Chang, Trixie will offer to give you a blowjob. If you say
alternative means of hiring her?	yes, you will hire Trixie, and if you say no, you will hire Anna Dixon.
	If you hire Trixie, you will see a scene where she
Or did you refuse her twice and want to change your mind?	does a dance and then gives you a blowjob. If you decide to hire Anna Dixon as the lab assistant, then you get a second opportunity to hire Trixie. She will visit you at your apartment that evening and offer you a blowjob there.
	If you initially hired Trixie, then this cheat option will allow you to also see the evening scene with Trixie at your apartment. To use the cheat, you should first hire Trixie by accepting the blowjob and then appoint her as the dance teacher instead (see QCHA06 to QCHA08).
	You can then select this option in the cheat menu. Once you have done so, then in the evening you will get a scene where it is raining and Trixie appears at your door. This scene will then play out. You can then choose to hire her again (by accepting the blowjob) or not.

Option	Notes
Make it so you bought the cheap pills for Mr Wilson and reset Candy's visit for the following evening	During the "Priti as a Picture" staff quest, you may hire a prostitute for Mr Wilson (see <u>QWIL07</u>). Mr Wilson will also ask for some Viagra, and you will have the option of buying the Viagra or a cheap substitute instead (see <u>QWIL11</u>). To get the full scene, you need to order the cheap pills.
	This cheat option allows you to reset this scene, for example if you originally bought the expensive pills, or if you want to see the other ways of playing through this scene.
	The cheat option will automatically buy the cheap pills for you, and resets the visit. That evening, Samantha will tell you that Mr Wilson didn't show up to his last class of the day, and you agree to check on him.
	(If you select this option at the weekend, you will get a phone call from Miss Potts saying that Mr Wilson didn't turn up to his book club instead.)
	You can then play the scene again. See <u>QWIL17</u> for details.
	You can use this cheat multiple times, and replay the scene as many times as you want.
Reset Olivia's arrival at the school, to change whether you flirted with her or not	When Olivia arrives at the school (<u>OFF02</u>), you have the option of being strict with her, or being relaxed and flirting with her.
	This will change your options during of Olivia's First Class (<u>CLA13</u>). If you are relaxed, she will wear a non-regulation shirt, but if you are strict then she will be properly dressed.
	This option allows you to reset Olivia's arrival so you can see the different options. Once you have selected this cheat, then the following morning, Sam will tell you that two new students will be arriving shortly. The next morning, Olivia will arrive again, and you can replay this scene and her First Class scene.

Option	Notes
Reset your first date with Samantha if you screwed it up	You can ask Samantha, your PA, on a date (<u>OTH12</u>). This cheat option will allow you to reset the date and do it again.
	This allows you to try again if the date went badly, or if you simply want to try different options. You can reset the date as many times as you want.
	Once you have selected this option, then you will automatically go on the date that evening.
	Note: if you press "skip day", you will not go on the date.
Reset Miss Swallows visits, to change whether you helped give her training?	At the start of Chapter 2, Miss Swallows requests a meeting with you on Thursday afternoon in order to be trained in your punishment methods. You can agree or refuse. (See <u>OFF01</u> for details.)
	She will then return the following two Thursdays. If you agreed to train her during her first and second visits, then you can punish and fuck Miss Swallows during her third visit. However, if you did not train Miss Swallows, you cannot see this scene.
	This cheat option allows you to reset Miss Swallow's visits so that you can see the full scene (or see what happens if you don't train her).
	After selecting this option, the following Thursday, Miss Swallows will ask to have her "first" meeting with you.
After opening the old headmaster's safe, did you want to change your choice from playing as a villain:	During the "A Troublesome Inspector" staff quest, you have to choose whether you consider yourself to be a villain or not (see <u>QRUT08</u>). This cheat option allows you to change between the "villain" and "non-villain" paths.
	In the current version of the game, this does not make many changes. Some of the dialogue options are changed, but that is all. (For example, your discussion with Mr Mykock on the first Tuesday in Chapter 2. See <u>CLA16</u> for details.)

Option	Notes
	Note: if you originally selected the villain path, then during your confrontation with Ruth, you get the opportunity to humiliate her by doing an underwear inspection on her (see <u>QRUT09</u>). Alternatively, if you originally selected the non-villain path, then during your confrontation with Ruth, you had the option of blackmailing her or simply giving her the photos.
	The cheat option will automatically set it so that if you switch to the villain path, you will have choose to humiliate her. This means that you can do the underwear inspections. If you switch to the non- villain path, then it will automatically set things so that you gave Ruth back the photos and didn't blackmail her.
	This means that there are some dialogue options that can't been seen using this cheat option (e.g. choosing the non-villain blackmail path, or the villain non-humiliation path).



Change a Girl's Level

When you punish a girl in your office after school, the aim is to increase their punishment level by maxing out their pain, pleasure and humiliation sores.

This section of the cheat menu allows you to change the punishment levels of the girls. You can only change the levels of the girls you can punish in your office: Debbie, Amy, Rachel, Cassandra, Priti and Liz.

You cannot raise a girl's punishment level beyond their current maximum. For example, in the current version of the game, you cannot increase Cassandra past Level 5.

Warning: using this cheat can prevent you from completing the game. For example, if you increase Debbie to level 5 at the start of the game, you will not get the game events you need to pass the remove skirts rule or the very strict uniform policy.



Change your Character's Name

This option allows you to change the first and last name of the headmaster. When you select the option, click the "click here to change names" line and you will be give then option to enter a new name.




Get the Detailed Walk-Through

This provides a link to a Mega folder with the latest version of this game guide.

The game guide is split into 5 parts. Part 1 of the guide is a walkthrough for Chapter 1 of the game, and Part 2 is a walkthrough for Chapter 2. Part 3 is a guide to unlocking all the events in the Replay Menu, and Part 4 is a detailed punishment guide for all the girls. Part 5 includes additional information, including information about the cheat menu and holiday specials, and reference information about increasing grades and discipline, passing school rules, earning money and more.

Splitting the guide into separate parts is designed to make it more accessible, particularly to newer players, and it can also make it easier to use automatic translation tools to read the guide. However, some functionality is lost. In particular, some of the internal hyperlinks will no longer work. Therefore, for anyone who prefers, the Mega folder also includes a complete guide game that includes all 3 parts in one PDF.

Please note that there are likely to be multiple copies of the game guide available, for example for the latest public release but also for a newer patreon version.



Easter Egg

The cheat menu has a small Easter egg. When you first open up the cheat menu, you will see a picture of Sarah in her school uniform. If you click on the patreon icon, then Sarah will be displayed naked. If you go back into the cheat menu the next game day, a different girl will be shown. If you click on the patreon icon again, you will make her naked as well.

You can keep doing this several other times. The order of the girls is random (except for Sarah), but the full list of girls you can see is:

- Sarah (your former "assistant")
- Charlotte
- Emily
- Cassandra
- Arabella (daughter of Patricia, the manager of the school cafeteria)
- Olivia (Amy's friend from the magazine)
- Maria Consuelo, the Security Guard
- The "crying girl" (from the Crying Girl and Crying Girl 2 patrol events)
- The "pigtailed student" (from the lost contact lens event)

- The unnamed ginger girl (who breaks the swimming pool rules)
- Red haired nameless girl
- Paige (from Celebrity Love Archipelago)
- Yukiko Chan (the Tiny Pianist from Mykock's Manor)
- Serving Girl 1 (from Mykock's Manor)
- Aisha (Lucy's cat-girl avatar)
- Tinkerspell (Priti's Dungeons and Dragons character)

CHEAT MENU

School Statistics Changing stats may unlock scene thresholds prematurely and may break your game

Grades	Θ40	Ð
Discipline	Θ40	Ð
Popularity	Θ40	Ð
Horniness	Θ٩	Ð
Influence	Θ11	Ð
Money	Θ 5000	Ð

Unlock All Events: -> Turn On

- -> Change the school rules
- -> Change your choices
- Change a girl's level

⊗ Close Menu

- -> Change your player name
- Get the detailed walk-through



HOLIDAY SPECIAL BONUS GAMES



The Headmaster's Halloween [HS1]	.524
The Headmaster's Christmas Eve [HS2]	.526
Debbie's Halloween [HS3]	.528
Mykock's Manor [HS4]	.532

The Headmaster's Halloween [HS1]



Introduction

The Headmaster's Halloween is a short bonus game. It was originally released as a stand-alone game for high-level patreons in October 2020 and is now included as an unlockable bonus within the main game. For details of how to unlock the game, see <u>HOL01</u>.

The Game

The girls decide to go trick or treating, and they make a bet that the team with the least candy at the end of the night will streak naked.

You therefore have to ensure that the team you wish to lose receives the least candy. However, you have to give at least some candy to each team, or your house will be egged and you will lose. If two or more teams tie for last place, then a draw will be declared and you will also lose.

You have 10 handfuls of sweets. You can choose to give each team 1, 2 or 3 handfuls of sweets.

The teams are:

- Emily and Rachel
- Alice and April
- Cassandra and Debbie
- Priti and Amy
- Charlotte and Lucy

Each team will come to your house in order. If you have any candy left, then any teams who only received 1 or 2 handfuls of sweets will then come back to your house and ask for some more candy. They will offer to flash their tits if you agree to give them more.

Walkthrough

In order to see the most content, you should first decide which team you wish to lose. When the teams visit you, you should give each of the teams 1 handful.

You should then give every team except for the chosen losers a second handful (and let them flash their tits) when they visit you again. This means that the losing team will be the only team that *don't* flash their tits at you.

Afterwards, the girls will count up their hauls, and the losing team will strip naked.

Game Note: if you just give every team a single handful, and then refuse to give Charlotte any more, then none of the other girls will come back, and the game will end.

This means that if you want Charlotte to lose, you will need to give one of the other teams 2 handfuls the first time they come to your house.

Bonus Scene

Once you finish the game, you are asked if you wish to play again. If you play the game 5 times, and ensure that each team loses once, then you will get a special bonus picture.



The Headmaster's Christmas Eve [HS2]

Introduction

The Headmaster's Christmas Eve is a short bonus game. It was originally released as a stand-alone game in December 2020 and is now included as an unlockable bonus within the main game. For details of how to unlock the game, see <u>HOL02</u>.

It takes places in the girls' dorm, and involves the Headmaster delivering presents to some of the girls. It is set around the start of Chapter 2, when Debbie is your prefect and Rachel is your P.E.T. However, it is not cannon i.e. the Headmaster engages in sex with some of the girls which hasn't happened (yet) in the main game timeline.

Walkthrough

The aim of the game is to provide the right present to each girl. Each of the presents is a new piece of sexy clothing. However, the Headmaster hit his head, and can't remember which outfit is for what girl. You will have to ask the girl what type of clothing she wants, and then pick the correct outfit.

Girl	Outfit
Priti	Priti says that she liked it when you took her pictures in your office, and she felt sexy in the bikini. You should give her the stylish bikini .
Rachel	Rachel says she wants a sexy outfit that will make you happy, but it needs to be something that suits her personality. You should give her the leopard print lingerie set .
Liz	Liz says she wants something festive that she can feel sexy wearing. You should give her the Santa bikini outfit .
Alice	Alice wants a new outfit for a night out that "really shows off" her breasts. You should give her the red and black cross strap dress .
Debbie	Debbie tells you that she's a prefect and allowed to punish the other girls, so she wants an outfit that lets everyone know she's in charge. You should give her the leather bondage outfit .
Cassandra	Cassandra wants an outfit that "really kills" and will "make grown men cum in their pants". You should give her the "virgin killer" partially see- through backless dress .
Donna	Donna would like something elegant that accentuates her long legs. You should give her the elegant formal dress .

Sex Scene

The game ends with a sex scene where the girls "take care" of the Headmaster. You can choose whether to fuck Alice's ass or not. To get the full scene, you should choose to fuck her ass, but there are no negative consequences from choosing not to.

Debbie's Halloween [HS3]



Introduction

Debbie's Halloween is a short bonus game. It was originally released as a standalone game in October 2021 and is now included as an unlockable bonus within the main game. For details of how to unlock the game, see <u>HOL03</u>.

Walkthrough

Debbie is told by the Headmaster that he extended the girls' curfew because it was Halloween, but gave strict instructions that every student must be back in their dorms by midnight. He needs Debbie to look around the school and make sure all the girls head back to their dorm. If Debbie can get every girl back in the dorms before midnight, she will be allowed to join the teachers' party. But if she fails, then she will be given a spanking.

You have to move Debbie around the school to find the students and make sure they return to the dorms before midnight. You only have until midnight. The time is shown in the top left of the screen. Some actions are marked with the number of minutes that they will take to complete.

The following walkthrough shows you how to deal with all the different groups of girls. However, you do not have to deal with the girls in any particular order: you can complete the game in any order you wish.

The only exception are the Twins: you must deal with them last. After you have deal with each group of girls (except Nina and Faye), you will see a small scene where the Twins are trying to scare Debbie. At the end of the game you will have a final showdown with them.

Liz, Harriet and Emily

Visit the Dorms. You can speak to Maria Consuelo if you wish. Make sure you click on the TV. You will see that there is a Celebrity Love Archipelago Halloween Special on.

Visit the Sports Center. You will see Liz, Harriet and Emily. Speak to the girls. Emily will demonstrate her replica gun, and then they will refuse to go back to the dorms. Tell them that their favorite show is on TV. They will invite you to watch it with them. Tell them that you don't have time. They will then return to the dorm. You notice that Emily left her replica gun behind, and you decide to take it.

Note: if you watch it with them, you will lose the game. However, you will see a special Celebrity Love Archipelago episode which ends (as usual) with the three starlets naked.

Alice, Cassandra and Ada

Go to the Sports Center. If you have already convinced Liz, Harriet and Emily to return to the dorm, you will hear Cassandra talking to Ada in the gym. Go into the gym. You will see Alice and Cassandra dressed as two sexy vampires, and Ada taking their picture.

Note: you do not need to deal with Liz, Harriet and Emily first. You can go to the gym anyway.

Talk to them. Alice says they are trying to get a perfect sexy photo to post on the internet. Offer to help them. Tell them to squish their boobs together, and then to angle their butts towards the camera. After that, tell them to angle their butts to the camera and squish their boobs together.

Note: to see all the content, you can also tell them to make out with each other first: this will not take up any more time.

Afterwards, you can tell them that the photo is "perfect" and the girls will return to the dorm. However, to see all the content, you should tell them to try again with less clothing.

Nina and Faye

Go to the Nurse's office in the Sports Center. You will see Nina and Faye. You speak to them, and they agree to return to the dorm.

Note: you will not see a scene with the Twins after dealing with Nina and Faye.

Amy, Olivia, Jasmine and Tia

Go to the Lake. You will see a group of girls sitting around a fire. Speak to them. Agree to join their game of truth and dare. You tell yourself that if you come up with the right dare you might be able to trick them into heading back to the dorms.

You can choose truth or dare for the first 3 girls (Olivia, Jasmine and Tia). If you choose a Dare from Jasmine, she will ask you to make out with one of the girls. You can choose any of the four girls.

For Amy, you must choose Truth. She will ask you which one of the girls you fancy the most. You can choose any of the girls.

Note: if you choose a Dare from Amy, you will lose the game. However, you will see a scene where Debbie goes skinny dipping in the lake.

You then get to give the girls a dare. Dare them to go skinny dipping in the lake.

Note: if you dare them to go back to the dorms, they will refuse and you can choose another dare. If you dare them to make you with you, then you will lose the game.

Once the girls go skinny dipping, they will realize the water is freezing, and they then decide to go back to the dorms to warm up.

Rachel, Lucy and Priti

Go to the Classrooms building, and into the history classroom. You will see Rachel, Lucy and Priti. Speak to them. You will see Priti drunk and dancing on top of a table. Decide to leave and look for something to tempt her with.

Go into the science classroom. You will see Miss Chang. Speak to her. You will ask her if she knows how to sober someone up quickly. She says she developed an alcohol neutralizer, and she could create a batch for you. Say yes please, you would like her to do so.

Go back into the history classroom. You will give Priti the alcohol neutralizer in the empty bottle. Priti sobers up and climbs off the table.

You can choose to let them go, and they will return to the dorm. But to see all the content, you should spank them all for drinking. After the spanking, they will offer to do "anything" to stop you from telling the Headmaster. Say "no".

Note: if you say "anything" you will lose the game. However, you will see a scene where the three girls pleasure Debbie.

Once you are back in the classroom hallway, click on the "campus" button to return to the main map.

The Twins

You will see a scene with the Twins after every group of girls you persuade to return to the dorms, except for Nina and Fay.

After you have persuaded the first group of girls to return to the dorm, you will then see a scene where Debbie is walking around the campus on her own. She sees one of the twins, who then suddenly turns around and disappears.

After you have persuaded the second group of girls, you will see another scene, where Debbie is asking herself where the creepy girl is. The girl (Louise) brandishes a knife and Debbie runs away.

After you have persuaded the third group of girls to return, you will see another scene, when both of the twins appear, brandishing knifes, and Debbie runs away again.

After you have found the final group of girls, you will see a scene where Debbie tells Maria that she's searched the whole school and she thinks she's found everyone. Maria tells her that the twins are still left.

Debbie then sneaks up behind the twins and scares them with Emily's replica gun. They drop their knifes and put their hands up.

You can choose to go home, and they will return to the dorm. But to see all the content, you should tell them to take off their dresses. They will then strip naked before returning to the dorm.

Sex Scene with Sally

One the Twins have returned to the dorm, you will see a scene in the Headmaster's house. He will invite Debbie to join the party. Miss Newman invites Debbie to dance with her and Izzy. They then take Debbie upstairs and have sex with her.

Mykock's Manor [HS4]



Introduction

Mykock's Manor is a short bonus game. There are two parts: the first was originally released as a stand-alone game in September 2023, and the second part (which also includes the first part) was released as a stand-alone game in April 2024.

It is not currently available in the main game, but may eventually be included as an unlockable bonus.

The game is available free to all. It is not restricted to patreons. To download, please see:

https://www.patreon.com/posts/invitation-from-88848037 https://altosandherdone.itch.io/mykocks-manor

Walkthrough

Mykock's Manor was released to support patreon polls about the future direction of the game. It should be considered a visual novel, not a full game. It has very linear gameplay, and the choices you make are relatively minor, and do not substantially affect the game progression. The game is meant to take place shortly after Maxine's fundraiser week (see QMAX). However, there are some continuity issues: certain parts of the discussion, such as the discussion about Miss Newman's dress, will take place in-universe before Maxine's fundraiser. (This is because the patreon polls had to ask about parts of the game that hadn't been developed yet, even if those parts would take place before the fundraiser.)

Part 1

You play the role of one of the school's anonymous owners, where you discuss your views with Mr Mykock.

You are asked various questions, such as whether Reilly Goodhead, the assistant to Mr Mykock should be punished, and what the future school uniform and cafeteria uniform should look like. You will see Mr Mykock's serving girls model the various options for you.

The game provides some background exposition about how the school was originally created, and about Mr Mykock's plans for the girls after they leave the school. You also find out a little more about Miss Chang's mysterious background.

Originally, the questions that were asked by Mr Mykock were part of a poll that could then be completed by patreon members. At the end of the game, the poll results are shown.

Part 2

Similar to part 1, you play the role of one of the school's anonymous owners, who receives a video call from Mykock. Mykock discusses the results of the previous poll. Reilly Goodhead then explains about the new underwear which is being developed.

Reilly and Mykock then discuss potential disciplinarian uniforms for Sally Newman. Reilly models the various options. You are asked to choose your preferred options for Sally's uniform.

Like part 1, the questions about Sally's uniform were originally part of a poll that could then be completed by patreon members. Option 4, the blue dress, was the most popular choice and was introduced as part of Liz's student quest.

END NOTES



Changes Since Previous Version	535
Find Out More	536
Acknowledgments	537

CHANGES SINCE PREVIOUS VERSION

2024-12-27

• Significant restructuring of the guide into 5 parts.

- 0.16.4
- beta
- Corrected instructions for Rachel's Level 10 punishment following game changes (QRAC216 and PRAC10)
- Added QLIZ15 to Liz's walkthrough and PLIZ05 to PLIZ07 to Liz's punishment guide to explain how to raise her to level 4.
- Added new Corner time in the courtyard event (STZ10)
- Added HOM10 Lucy Runs a Vacuum
- Added new Lunch Duty scenes for Debbie & Nina, Cass and Alice, Lucy & Liz and Amy & Priti (CAF11 to CAF14).
- Added 2 new Celebrity Love Archipelago episodes (OTV07 and OTV08).
- Added new QMAX10 quest action in line with game changes.
- Changes to Sally's quest (Sally Learns the Ropes) in line with game changes.
- Significant changes Samantha's quest (A Secretary's Reputation) question in line with game changes.
- Added new horniness point to REF02
- Updated QRAC125 in line with game changes
- Other minor changes and corrections.



FIND OUT MORE

Patreon



You can download the latest public version of the game here. Patreon supporters can get copies of the latest patreon version, game updates and previews of the next version.

https://www.patreon.com/altosandherdone

Itch.io



Alternative download location. Has the latest public version and preview pictures.

https://altosandherdone.itch.io/

https://altosandherdone.itch.io/the-headmaster

https://altosandherdone.itch.io/the-headmasters-christmaseve https://altosandherdone.itch.io/debbies-halloween https://altosandherdone.itch.io/mykocks-manor

Discord



Official Discord channel. Find out more, chat with other fans, and get updates on game development. Patreon supporters have access to VIP channels with special custom artwork and insider information.

https://discord.com/invite/XMw7q8R7Z9

ACKNOWLEDGMENTS

Firstly, thank you to Altos and Herdone, for creating this amazing game, and to their team: Dan2bit, Gegecucu, Kthunda, Mario Underground and !Carter Stone.

Thanks to I'm Not Thea Lundgren (aka Chuck2000), TheDevian, A1fox3, Haley Smith, Antwit, Yuserneim, Cartageno, Boulimanus, Beavershot, Ramiurga, SnowyS, Alex2011, Der Wanderer, Von Moltke, Capitanqueso, Raven54, Var and Hawk who have all written walkthroughs, or posted other information, comments and corrections that helped me when creating this guide. And to 5ildas, Havik79 and Stagwood for helping people with their questions about this guide or where to find it.

Thank you to Whirblewind for initially suggesting the need for a hyperlinked PDF, and to Lewdgamerxxx for creating the first PDF version of this guide.

And lastly – thanks to everyone who has supported this game by becoming a patreon. Your support will help ensure the continued development of this great game.

